
Waters™

アプリケーションノート

Determination of Polycyclic Aromatic
Hydrocarbons in Drinking Water by LiquidSolid Extraction and High Performance
Liquid Chromatography with Ultraviolet
Detection

日本ウォーターズ株式会社



This is an Application Brief and does not contain a detailed Experimental section.

Abstract

In this application brief, Polycyclic aromatic hydrocarbons (PAHs) are determined in drinking water by Liquid- Solid extraction and High Performance Liquid Chromatography with Ultraviolet detection.

Introduction

Polycyclic aromatic hydrocarbons (PAHs) are one of the most wide-spread organic pollutants. PAHs are made up of fused aromatic rings and are formed during the combustion of carbon based fuels (wood, coal, diesel), as well as being present in crude oil. The United States Environmental Protection Agency (US EPA) has classified seven PAH compounds as being potentially carcinogenic including benz[a]anthra-cene, benzo[a]pyrene, benzo[b]fluoranthene, benzo[k]fluoranthene, chrysene, dibenz[a,h]anthracene, and indeno[1,2,3-cd]pyrene.

Experimental

HPLC conditions

Detection:

Instrument:	Waters Alliance HPLC system with PDA and fluorescence detectors
Eluent:	Water/acetonitrile (Table 1)
Column:	Waters PAH 4.6 x 250 mm (part no. 186001265) @ 30 °C
Injection:	20 μL of Supelco Standard EPA 610 (#48743) diluted 1:50 in 40:60 water/acetonitrile
Flow Rate:	1.2 mL/min

UV @ 254 nm and fluorescence using timed

Data:

Waters Empower software

Sample preparation

Extract with C₁₈ cartridge, elute with MeCl₂

Eluent preparation

Filter and degas through a 0.45 μm filter.

A: Water

B: Acetonitrile

Eluent gradient

Time	Flow	%A	%B	Curve
Initial	1.2	40	60	-
12	1.2	0	100	9
23	1.2	40	60	11

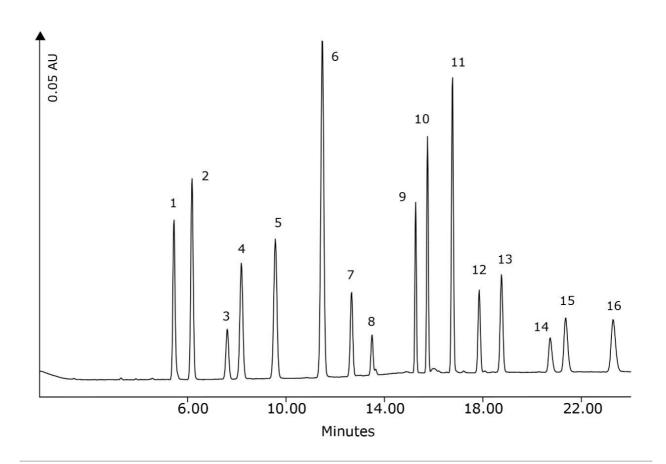
	Analyte	UV Max (nm)	EX (nm)	EM (nm)	Detection Limit (ppb) ¹
1	Naphthalene	220	277	330	0.14
2	Acenaphthylene	229	NA	NA	NA
3	Acenaphthene	227	270	323	0.01
4	Fluorene	261	265	310	0.03
5	Phenanthrene	251	252	365	0.02
6	Anthracene	252	250	402	0.01
7	Fluoranthene	236	284	467	0.02
8	Pyrene	240	332	378	0.01
9	Benzo(a)anthracene	287	284	390	0.01
10	Chrysene	267	270	367	0.04
11	Benzo(b)fluoranthene	256	298	436	0.09
12	Benzo(k)fluoranthene	307	303	432	0.01
13	Benzo(a)pyrene ²	296	280	410	0.03
14	Dibenzo(a,h)anthracene	297	294	398	0.01
15	Benzo(g,h,l)perylene	299	290	420	0.03
16	Indeno(1,2,3-cd)pyrene	250	305	480	0.49

¹ Fluorescence mode used for detection limit determination, no pre-concentration. Seven replicates per 40 CFR pt. 136 App. B.

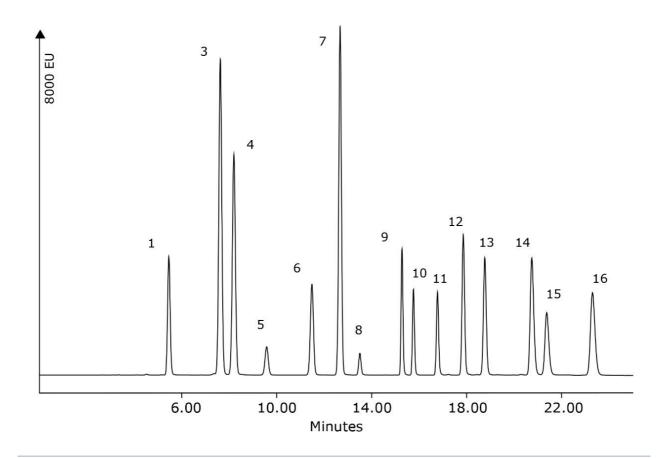
Results and Discussion

² Regulated compound; action level 0.17 ppb.

PAH target analytes.



Standard chromatogram, UV @ 254 nm, 1-20 ppm PAH analytes.



Standard chromatogram, fluorescence/programmed wavelengths, 1-20 ppm PAH analytes.

Featured Products

Alliance HPLC System https://www.waters.com/534293

Empower 3 Chromatography Data Software https://www.waters.com/10190669

2475 Fluorescence (FLR) Detector https://www.waters.com/514434

2998 Photodiode Array (PDA) Detector https://www.waters.com/1001362

720002731, August 2008

©2019 Waters Corporation. All Rights Reserved.